POS-75-24-C series

75W Switching Power Supply (CV)



■ Features:

- Constant voltage design
- Universal AC input range
- Protections: Short circuit / Overload / Over voltage
 - Cooling by free air convection



© ELECTRICAL SPECIFICATI		
MODEL	POS-75-24-C	
OUTPUT		
Rated Voltage	24V	
Rated Current	3.2A	
Current Range	0 ÷ 3.2A	
Rated Power	76.8W	
Line Regulation	± 0.5%	
Load Regulation	± 0.5%	
Voltage Tolerance [3]	± 1%	
Ripple & Noise (max.) [2]	210mV _{P-P}	
Setup, Rise Time [4]	2000ms, 40ms / 230VAC at full load	
Hold up Time (typ.)	30ms / 230VAC at full load	
NPUT		
/oltage Range	90 ÷ 264VAC	
Frequency Range	47 ÷ 63Hz	
Power Factor (typ.)	PF > 0.6 / 230VAC at full load	
Efficiency (typ.)	88%	
AC current (typ.)	1.0A / 230VAC	
Inrush current (max.)	50A / 230VAC(25°C)	
No Load Power Consumption (max.)	0.4W	
PROTECTIONS		
Over Current	Range: 110 ÷ 150%	
Over Current	Type: hiccup mode. Recovers automatically after fault condition is removed.	
Short Circuit	Type: hiccup mode. Recovers automatically after fault condition is removed.	
Over Veltage	Range: 120 ÷ 145%	
Over Voltage	Type: shut down output voltage. Recovers automatically after fault condition i	

POS-75-24-C-spec-EN-R1 22.01.2018

POS-75-24-C series





	/ L L C -		
WADE	CINIC- L	NIVID	DNMENT
		. IN V III C	JINIVILINI

Working Temperature -20°C ÷ +70°C	
Working Humidity	20 ÷ 90% RH non-condensing
Storage Temperature and Humidity	-20°C ÷ +90°C, 10 ÷ 95% RH non-condensing

SAFETY AND EMC REGULATIONS

Safety Standards	fety Standards Compliance to EN60950-1		
Withstand Voltage	IN/OUT: 1.5kVAC; IN/GND: 1.5kVAC; OUT/GND: 500VAC		
EMC Emission	Compliance to EN55032, EN61000-3-2, EN61000-3-3	Compliance to EN55032, EN61000-3-2, EN61000-3-3	
EMC Immunity	Compliance to EN55024		

OTHERS

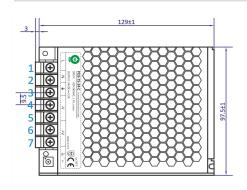
Dimensions	129 x 97.5 x 30mm (L x W x H)
Weight and Packing	0.3kg

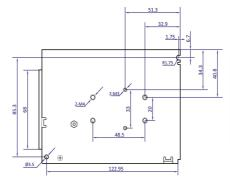
EAN Code

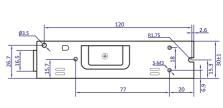


- 1. All parameters NOT specially mentioned are measured at 230VAC input, rated load and 25°C of ambient temperature.
 2. Ripple & noise are measured at 20MHz of bandwidth by using a 12" twisted pair-wire terminated with a 0.1µF i 47µF parallel capacitor.
- 3. Tolerance includes set up tolerance, line regulation and load regulation.
- 4. Setup and rise time is measured from 0 to 90% rated output voltage.
 5. Power supply is considered as component not indented to apply by end-user. Power supply meets safety and EMC standards however the final equipment with power supply must be re-quality to comply with EMC Directives.

MECHANICAL SPECIFICATION







PIN ASSIGNMENT						
No.	Assignment	No.	Assignment			
1	Input: AC/N	4,5	Output: U _{OUT} -			
2	Input: AC/L	6,7	Output: U _{out} +			
3	GND					

POS-75-24-C-spec-EN-R1 22.01.2018 2/3

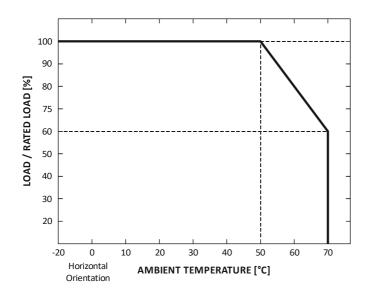
POS-75-24-C series

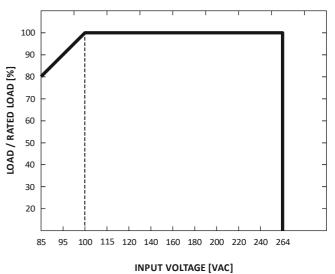
75W Switching Power Supply (CV)



ODERATING CURVE

STATIC CHARACTERISTIC





POS-75-24-C-spec-EN-R1 22.01.2018 3/3